$NASHOTA^{TM}$ FAMILY

A modern interpretation of traditional Arts & Crafts interior lighting fixtures, our NashotaTM Family features clean and contemporary lines, detailed with square beveled rivets. NashotaTM light fixtures harmonize with Arts & Crafts, Contemporary, and Rustic Style interiors.









INTERIOR LIGHTING FIXTURES





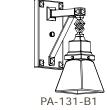








PA-130-B1





PA-132-B1











PA-404-B1-01M



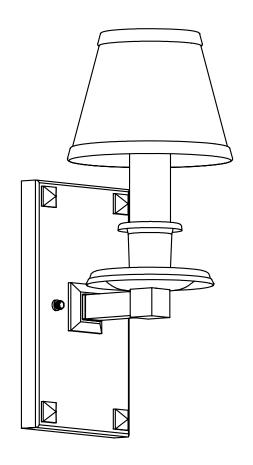




Alternative sconces, pendants, ceiling fixtures, and chandeliers in this style are available, please inquire.

NASHOTA™ ONE LIGHT STRAIGHT ARM SCONCE

WITH ELECTRIC CANDLE





FINISHES - applied by hand.

Polished Nickel Brushed Nickel Black Brushed Brass Polished Brass Antique Nickel

Verdigris Patina Distressed Brass Antique Copper Satin Antique Brass Unlacquered Pol. Brass

Architectural Bronze

Other finishes charge, inquire.

available for additional



PA-125-B7 Shown with E220 shade(s)

Medium base screw-in socket (1) accepts 60 W max incandescent or compact fluorescent/LED equivalents.

GU24 base bi-pin socket available. 277V 4 pin socket alternative, inquire.

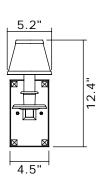
Check online for alternative clip-on shades rated at 40 to 100 watts with this fixture.

Mounting plate center mounts to junction box.

Mount candle up.

UL listed dry location light fixture.

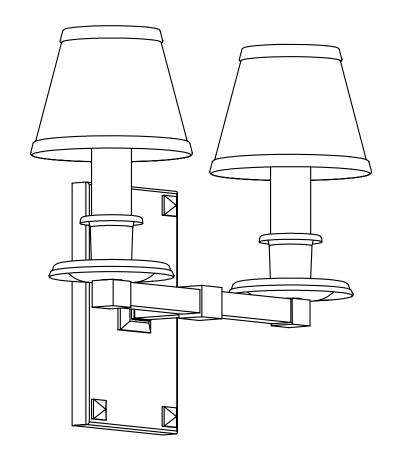
Durably constructed of solid brass.





NASHOTA™ TWO LIGHT STRAIGHT ARM SCONCE

WITH ELECTRIC CANDLES



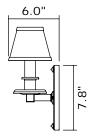


FINISHES - applied by hand.

Polished Nickel Brushed Nickel Black Brushed Brass Polished Brass Antique Nickel

Other finishes charge, inquire.

Architectural Bronze
Verdigris Patina
Distressed Brass
Antique Copper
Satin Antique Brass
Unlacquered Pol. Brass
available for additional



PA-126-B7 Shown with E220 shade(s)

Medium base screw-in sockets (2) each accept 60 W max incandescent or compact fluorescent/LED equivalents.

GU24 base bi-pin socket available. 277V 4 pin socket alternative, inquire.

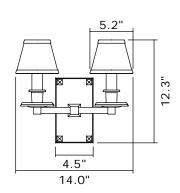
Check online for alternative clip-on shades rated at 40 to 100 watts with this fixture.

Mounting plate center mounts to junction box.

Mount candle up.

UL listed dry location light fixture.

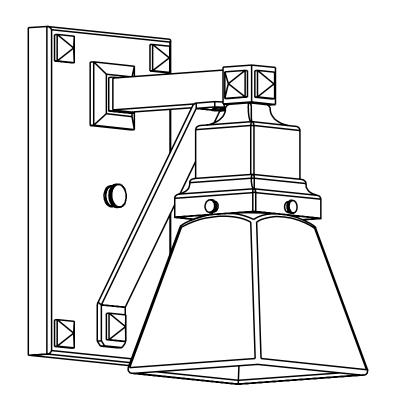
Durably constructed of solid brass.





NASHOTA™ ONE LIGHT BRACKET SCONCE

WITH 2-1/4" SHADE HOLDER





FINISHES - applied by hand.

Polished Nickel Brushed Nickel Black Brushed Brass Polished Brass Antique Nickel

Verdigris Patina Distressed Brass Antique Copper Satin Antique Brass Unlacquered Pol. Brass Other finishes available for additional

Architectural Bronze

charge, inquire.

PA-127-B1 Shown with A101 shade(s)

Medium base screw-in socket (1) accepts 150 W max incandescent or compact fluorescent/LED equivalents.

GU24 base bi-pin socket available. 277V 4 pin socket alternative, inquire.

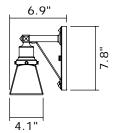
Check our website for alternative 2-1/4" shades.

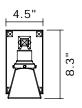
Mounting plate center mounts to junction box.

Mount down only.

UL listed dry location light fixture. Damp location available, inquire.

Durably constructed of solid brass.

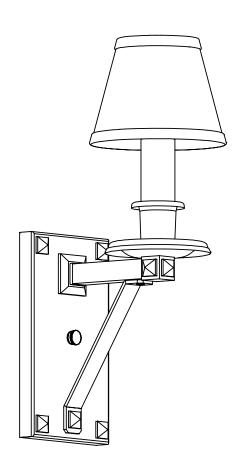






NASHOTA™ ONE LIGHT BRACKET SCONCE

WITH ELECTRIC CANDLE



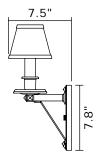


FINISHES - applied by hand.

Polished Nickel Brushed Nickel Black Brushed Brass Polished Brass Antique Nickel Architectural Bronze Verdigris Patina Distressed Brass Antique Copper Satin Antique Brass Unlacquered Pol. Brass

Other finishes charge, inquire.

available for additional



PA-128-B7 Shown with E220 shade(s)

Medium base screw-in socket (1) accepts 60 W max incandescent or compact fluorescent/LED equivalents.

GU24 base bi-pin socket available. 277V 4 pin socket alternative, inquire.

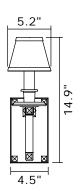
Check online for alternative clip-on shades rated at 40 to 100 watts with this fixture.

Mounting plate center mounts to junction box.

Mount candle up.

UL listed dry location light fixture.

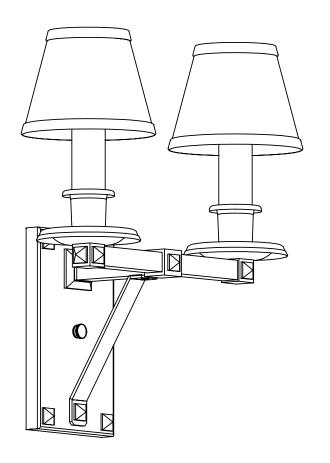
Durably constructed of solid brass.





NASHOTA™ TWO LIGHT BRACKET SCONCE

WITH ELECTRIC CANDLES



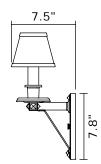


FINISHES - applied by hand.

Polished Nickel Brushed Nickel Black Brushed Brass Polished Brass Antique Nickel

Other finishes charge, inquire.

Architectural Bronze
Verdigris Patina
Distressed Brass
Antique Copper
Satin Antique Brass
Unlacquered Pol. Brass
available for additional



PA-129-B7 Shown with E220 shade(s)

Medium base screw-in sockets (2) each accept 60 W max incandescent or compact fluorescent/LED equivalents.

GU24 base bi-pin socket available. 277V 4 pin socket alternative, inquire.

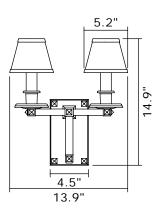
Check online for alternative clip-on shades rated at 40 to 100 watts with this fixture.

Mounting plate center mounts to junction box.

Mount candle up.

UL listed dry location light fixture.

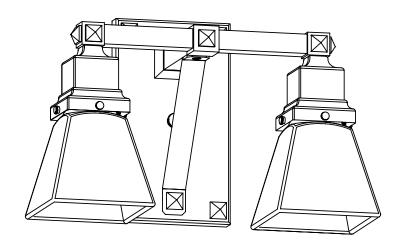
Durably constructed of solid brass.





NASHOTA™ TWO LIGHT BRACKET SCONCE

WITH 2-1/4" SHADE HOLDERS





FINISHES - applied by hand.

Polished Nickel Brushed Nickel Black Brushed Brass Polished Brass Antique Nickel

Other finishes available for additional charge, inquire.

Architectural Bronze Verdigris Patina Distressed Brass Antique Copper Satin Antique Brass Unlacquered Pol. Brass

PA-130-B1 Shown with A101 shade(s)

Medium base screw-in sockets (2) each accept 150 W max incandescent or compact fluorescent/LED equivalents.

GU24 base bi-pin socket available. 277V 4 pin socket alternative, inquire.

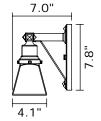
Check our website for alternative 2-1/4" shades.

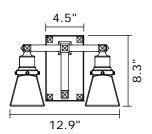
Mounting plate center mounts to junction box.

Mount down only.

UL listed dry location light fixture. Damp location available, inquire.

Durably constructed of solid brass.

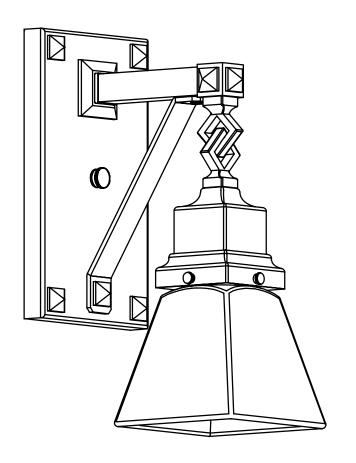






NASHOTA™ ONE LIGHT CHAIN LINK SCONCE

WITH 2-1/4" SHADE HOLDER



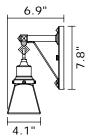


FINISHES - applied by hand.

Polished Nickel Brushed Nickel Black Brushed Brass Polished Brass Antique Nickel

Other finishes available for additional charge, inquire.

Architectural Bronze
Verdigris Patina
Distressed Brass
Antique Copper
Satin Antique Brass
Unlacquered Pol. Brass



PA-131-B1 Shown with A101 shade(s)

Medium base screw-in socket (1) accepts 150 W max incandescent or compact fluorescent/LED equivalents.

GU24 base bi-pin socket available. 277V 4 pin socket alternative, inquire.

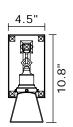
Check our website for alternative 2-1/4" shades.

Mounting plate center mounts to junction box.

Mount down only.

UL listed dry location light fixture. Damp location available, inquire.

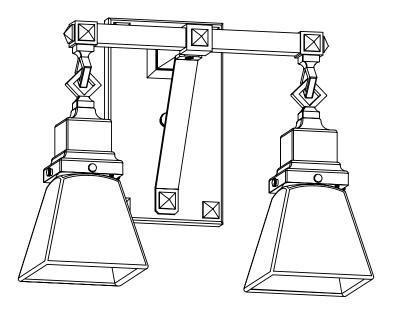
Durably constructed of solid brass.





NASHOTA™ TWO LIGHT CHAIN LINK SCONCE

WITH 2-1/4" SHADE HOLDERS





FINISHES - applied by hand.

Polished Nickel Brushed Nickel Black Brushed Brass Polished Brass Antique Nickel

charge, inquire.

Architectural Bronze Verdigris Patina Distressed Brass Antique Copper Satin Antique Brass Unlacquered Pol. Brass Other finishes available for additional

PA-132-B1 Shown with A101 shade(s)

Medium base screw-in sockets (2) each accept 150 W max incandescent or compact fluorescent/LED equivalents.

GU24 base bi-pin socket available. 277V 4 pin socket alternative, inquire.

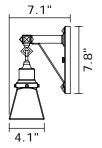
Check our website for alternative 2-1/4" shades.

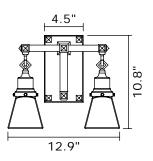
Mounting plate center mounts to junction box.

Mount down only.

UL listed dry location light fixture. Damp location available, inquire.

Durably constructed of solid brass.

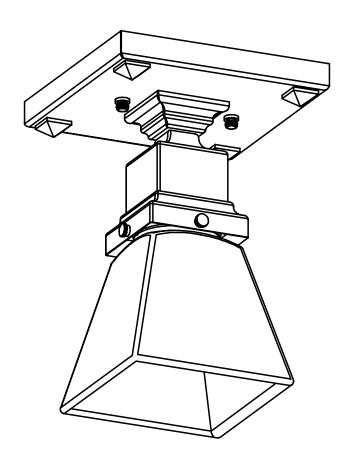






NASHOTA™ ONE LIGHT SEMI FLUSH CEILING FIXTURE

WITH 2-1/4" SHADE HOLDER





FINISHES - applied by hand.

Polished Nickel Brushed Nickel Black Brushed Brass Polished Brass Antique Nickel

charge, inquire.

Architectural Bronze Verdigris Patina **Distressed Brass** Antique Copper Satin Antique Brass Unlacquered Pol. Brass Other finishes available for additional

PA-401-B1-01M Shown with A101 shade(s)

Medium base screw-in socket (1) accepts 150 W max incandescent or compact fluorescent/LED equivalents.

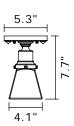
GU24 base bi-pin socket available. 277V 4 pin socket alternative, inquire.

Check our website for alternative 2-1/4" shades.

Mounting plate center mounts to junction box.

UL listed dry location light fixture. Damp location available, inquire.

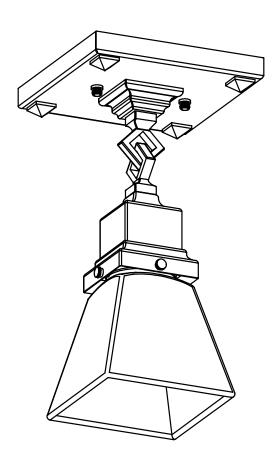
Durably constructed of solid brass.





NASHOTA™ ONE LIGHT CHAIN LINK CEILING FIXTURE

WITH 2-1/4" SHADE HOLDER





FINISHES - applied by hand.

Polished Nickel Brushed Nickel Black Brushed Brass Polished Brass Antique Nickel

charge, inquire.

Architectural Bronze Verdigris Patina Distressed Brass Antique Copper Satin Antique Brass Unlacquered Pol. Brass Other finishes available for additional

PA-401-B1-02M Shown with A101 shade(s)

Medium base screw-in socket (1) accepts 150 W max incandescent or compact fluorescent/LED equivalents.

GU24 base bi-pin socket available. 277V 4 pin socket alternative, inquire.

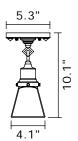
Check our website for alternative 2-1/4" shades.

Mounting plate center mounts to junction box.

Mount to flat or to angled ceiling.

UL listed dry location light fixture. Damp location available, inquire.

Durably constructed of solid brass.





NASHOTA™ ONE LIGHT CHAIN PENDANT

WITH 2-1/4" SHADE HOLDER





FINISHES - applied by hand.

Polished Nickel Brushed Nickel Black Brushed Brass Polished Brass Antique Nickel charge, inquire.

Architectural Bronze Verdigris Patina Distressed Brass Antique Copper Satin Antique Brass Unlacquered Pol. Brass Other finishes available for additional

PA-401-B1-15M Shown with A101 shade(s)

Medium base screw-in socket (1) accepts 150 W max incandescent or compact fluorescent/LED equivalents.

GU24 base bi-pin socket available. 277V 4 pin socket alternative, inquire.

Check our website for alternative 2-1/4" shades.

Mounting plate center mounts to junction box.

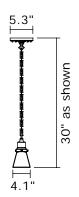
Specify overall length. Minimum overall length 12".

Mount to flat or to angled ceiling.

UL listed dry location light fixture. Damp location available, inquire.

Durably constructed of solid brass.

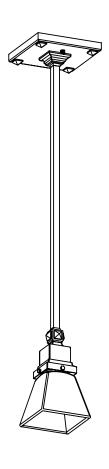
Pendant made in USA by Brass Light Gallery.





NASHOTA™ ONE LIGHT PENDANT

WITH 2-1/4" SHADE HOLDER



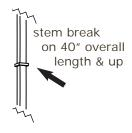


FINISHES - applied by hand.

Polished Nickel Brushed Nickel Black **Brushed Brass** Polished Brass Antique Nickel

Architectural Bronze Verdigris Patina **Distressed Brass** Antique Copper Satin Antique Brass Unlacquered Pol. Brass Other finishes available for additional

charge, inquire.



PA-402-B1-03M Shown with A101 shade(s)

Medium base screw-in socket (1) accepts 150 W max incandescent or compact fluorescent/LED equivalents.

GU24 base bi-pin socket available. 277V 4 pin socket alternative, inquire.

Check our website for alternative 2-1/4" shades.

Mounting plate center mounts to junction box.

Specify overall length. Minimum overall length 10".

Angled ceiling version available, inquire.

UL listed dry location light fixture. Damp location available, inquire.

Durably constructed of solid brass.

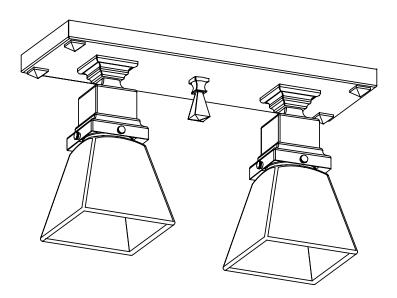
Pendant made in USA by Brass Light Gallery.





NASHOTA™ TWO LIGHT SEMI FLUSH CEILING FIXTURE

WITH 2-1/4" SHADE HOLDERS





FINISHES - applied by hand.

Polished Nickel Brushed Nickel Black Brushed Brass Polished Brass Antique Nickel

Other finishes available for additional charge, inquire.

Architectural Bronze
Verdigris Patina
Distressed Brass
Antique Copper
Satin Antique Brass
Unlacquered Pol. Brass



PA-404-B1-01M Shown with A101 shade(s)

Medium base screw-in sockets (2) each accept 150 W max incandescent or compact fluorescent/LED equivalents.

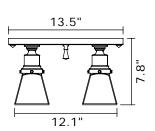
GU24 base bi-pin socket available. 277V 4 pin socket alternative, inquire.

Check our website for alternative 2-1/4" shades.

Mounting plate center mounts to junction box.

UL listed dry location light fixture. Damp location available, inquire.


Durably constructed of solid brass.





NASHOTA™ TWO LIGHT CHAIN LINK CEILING FIXTURE

WITH 2-1/4" SHADE HOLDERS





FINISHES - applied by hand.

Polished Nickel Brushed Nickel Black Brushed Brass Polished Brass Antique Nickel

charge, inquire.

Architectural Bronze Verdigris Patina Distressed Brass Antique Copper Satin Antique Brass Unlacquered Pol. Brass Other finishes available for additional



PA-404-B1-02M Shown with A101 shade(s)

Medium base screw-in sockets (2) each accept 150 W max incandescent or compact fluorescent/LED equivalents.

GU24 base bi-pin socket available. 277V 4 pin socket alternative, inquire.

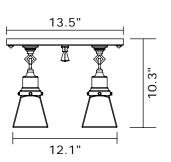
Check our website for alternative 2-1/4" shades.

Mounting plate center mounts to junction box.

Mount to flat or to angled ceiling.

UL listed dry location light fixture. Damp location available, inquire.


Durably constructed of solid brass.





NASHOTA™ TWO LIGHT CHAIN PENDANT

WITH 2-1/4" SHADE HOLDERS





FINISHES - applied by hand.

Polished Nickel Brushed Nickel Black Brushed Brass Polished Brass Antique Nickel

Other finishes charge, inquire.

Architectural Bronze
Verdigris Patina
Distressed Brass
Antique Copper
Satin Antique Brass
Unlacquered Pol. Brass
available for additional



PA-404-B1-15M Shown with A101 shade(s)

Medium base screw-in sockets (2) each accept 150 W max incandescent or compact fluorescent/LED equivalents.

GU24 base bi-pin socket available. 277V 4 pin socket alternative, inquire.

Check our website for alternative 2-1/4" shades.

Mounting plate center mounts to junction box.

Specify overall length. Minimum overall length

12"Mount to flat or to angled ceiling.

UL listed dry location light fixture. Damp location available, inquire.

Durably constructed of solid brass.

Pendant made in USA by Brass Light Gallery.

